# RISE SUMMIT SEPTEMBER 2023

Martin Clemmey, CFO plus
Farzaneh Dailaghian, Director of FP&A
Andrew Parkes, Director of SCO
Lauren Pucci, Head of Program Development



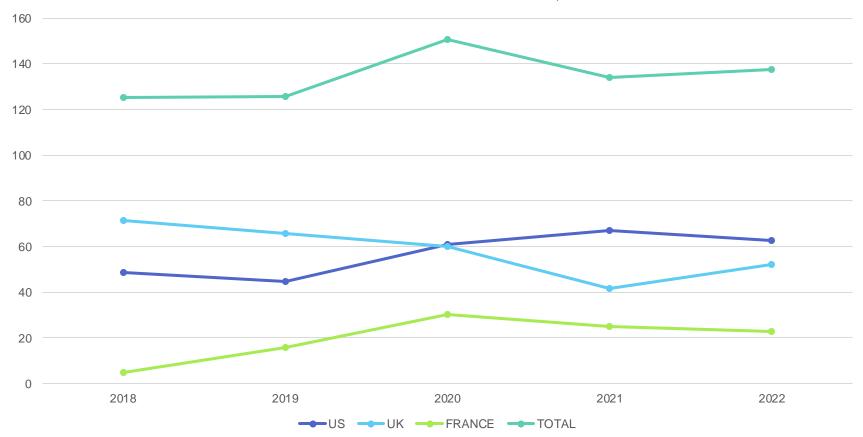
#### CONTENT

- FINANCIAL POSITION
- REVIEW OF FINANCE, SCO, IT
- LOOKING FORWARD



## INCOME 2018 - 2022

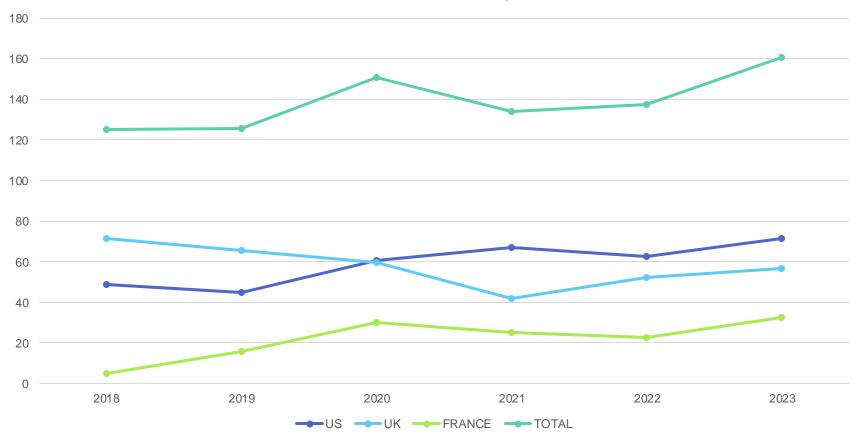
#### RIALLIANCE TOTAL INCOME \$m





## INCOME 2018 - 2023

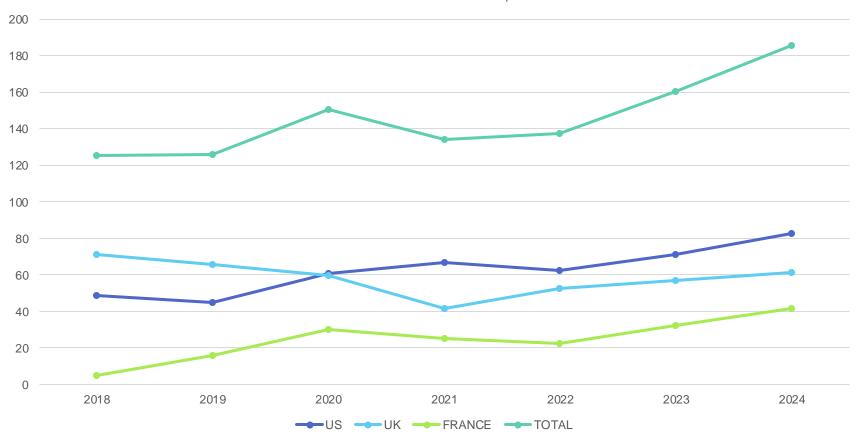
#### RITOTALINCOME \$m





## INCOME - POTENTIAL IN 2024

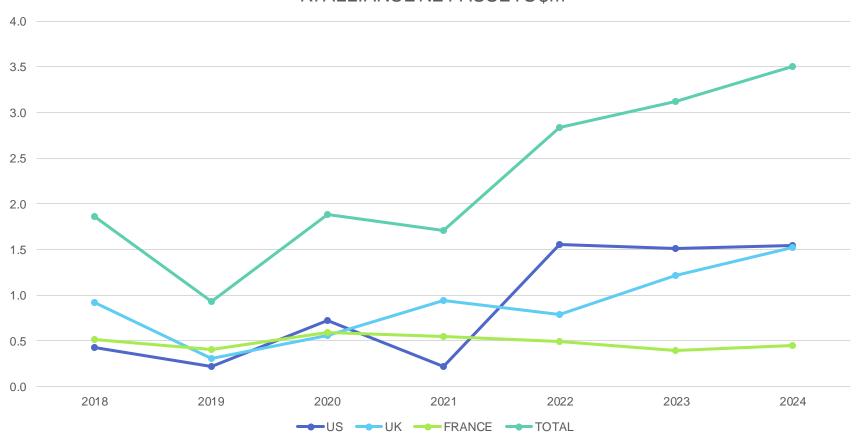
#### RITOTALINCOME \$m





# **RESERVES**

#### RIALLIANCE NET ASSETS \$m





## 2021 – 2023 ALLIANCE CASHFLOW

#### **ALLIANCE CASHFLOW 2021-2023**





#### TENTATIVE FORECASTS

**INCOME / COST** 

INDIRECT

(Direct)

**DISALLOWANCES** 

**CENTRAL COSTS** 

UNRESTRICTED

(Net of costs)

**SURPLUS** 

2023

\$M

15.3

(144)

(0.9)

(15.2)

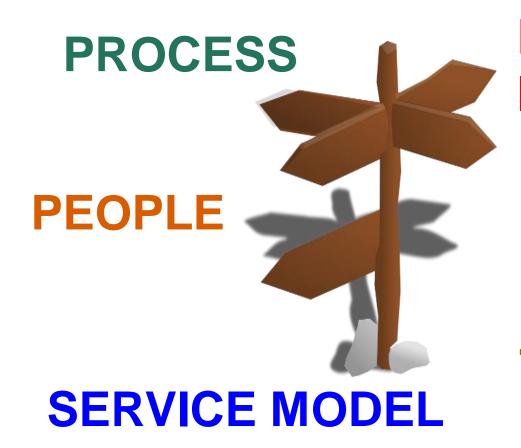
0.5

0.3

Income (Costs)



### FINANCE – WHERE ARE WE NOW?



MANAGEMENT INFO

**GOVERNANCE** 

**TECHNOLOGY** 



#### RI SUPPLY CHAIN JOURNEY Focus on delivery Reduced quality, innovation **Simplify Processes** bureaucracy and excellence Professionalise SCO Cross Functional Collaborative Approach System Enablers RI Delivery Excellence Improved impact recognised and valued **Optimise Delivery** on communities as part of its USP



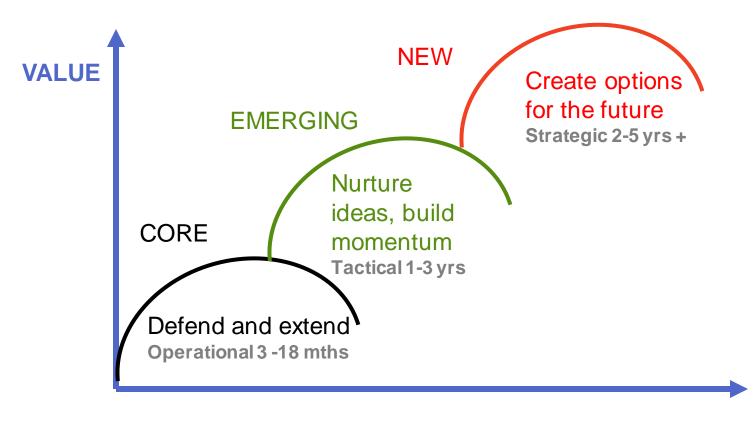
## INFORMATION SYSTEMS



#### **INFRASTRUCTURE**



### THREE HORIZON THINKING



TIME



# Program Diversification





## Global Donor Engagement

Institutional Foundations

- Foundations Director
- Current efforts underway: Gates, Hilton, Dubai Cares

US Strategic Bids Initiative

- US Strategic Bids Lead
- Position RI for development bids
- Increase USAID development engagement at global level

European Strategic Partnerships

- EU Strategic Partnerships Director
- Increase Advocacy and Outreach to EU at global level

Engagement with Private Sector

- Coordination with Philanthropy and Communications
- Current efforts: Global CSR Takeda



#### TENTATIVE FORECASTS

INIC	OME	OST
		U3 I

INDIRECT

(Direct)

**DISALLOWANCES** 

**CENTRAL COSTS** 

UNRESTRICTED

(Net of costs)

**SURPLUS** 

2024? \$M

17.5

(165)

(8.0)

(16.8)

0.6

0.5

2027? \$M

27.2

(248)

(1.2)

(25.0)

1.7

2.7



# **QUESTIONS?**

# THANK YOU

